

## **SPILLO 1 ROD RECESSED**

| D46006-     |             | -       |
|-------------|-------------|---------|
| base number | Color       | Finish  |
|             | Temperature | Options |

1.To build a product code in our configurator select the specify button on the base model # product page

2. To build a manual product code on this datasheet choose from the options listed below in blue font and add the suffix to the base model #

#### GENERAL

| Series: Spillo          |  |
|-------------------------|--|
| Subseries: Spillo 1 Rod |  |
| Brand: Icone            |  |
| Division: Design        |  |
| Mounting Type: Recessed |  |
| Mounting Location: Wall |  |
| Subcategory: Ambient    |  |

| Mounting Location: Wall                     |  |
|---|--|
| Subcategory: Ambient                        |  |
| PHYSICAL                                    |  |
| Shape: Rectangle                            |  |
| Width (mm): 33                              |  |
| Width (in): 1 ½                             |  |
| Height (mm): 426                            |  |
| Height (in): 16 <sup>3</sup> / <sub>4</sub> |  |
| Min. Recessing Depth (mm): 30               |  |
| Min. Recessing Depth (in): 1 $\frac{3}{16}$ |  |
| Light Distribution: Adjustable              |  |
| Fixture Finish: WHI / BLK / CHR / BGD       |  |
| Fixture Material: Brass                     |  |
| ELECTRICAL                                  |  |

| i Medice Material Brass   |
|---|
| ELECTRICAL  |
| Lamp Type: LED  |
| Total Output Wattage (W): 4.8   |
| Dimming: 0-10V Dimming  |
| Driver Included: No   |
| Driver Location: Remote   |
| Driver Type: Constant Voltage - 120Vac                                |
| Driver Class: Class 2   |
| Input Voltage (V): 120  |
| Output Voltage (V): 12  |
| Upon Request: (Not included, see components) 0-10Vdc dimming / 277Vac |

#### LED

| Color Temperature (°K): 2700 / 3000 |
|-------------------------------------|
| Nominal Lumen (lm): 440             |
| CRI: >90 CRI                        |
| Lamp Life (hrs): 50000              |

#### OPTICAL

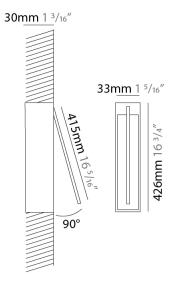
Adjustability: Tilt 120°

### **RATINGS AND CERTIFICATIONS**

Certified By: Certified for North American Standards IP rating: IP20

| PROJECT   |  |
|-----------|--|
| ТҮРЕ      |  |
| SPECIFIER |  |
| QUANTITY  |  |
| DATE      |  |





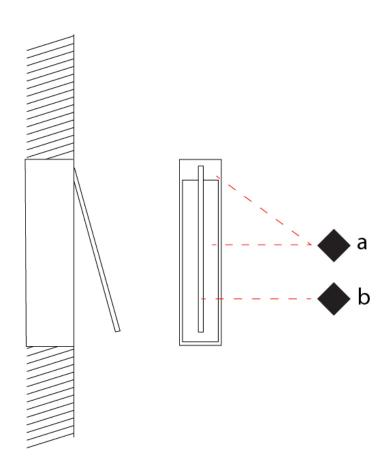




## **SPILLO 1 ROD RECESSED**

D46006-

| PROJECT   |  |
|-----------|--|
| YPE       |  |
| SPECIFIER |  |
| QUANTITY  |  |
| DATE      |  |





# **ZANEEN**®

## **SPILLO 1 ROD RECESSED**

#### D46014-

base number

| Color       | Finish  |
|-------------|---------|
| Temperature | Options |

1.To build a product code in our configurator select the specify button on the base model # product page

2. To build a manual product code on this datasheet choose from the options listed below in blue font and add the suffix to the base model #

#### GENERAL

| Series: Spillo          |  |
|-------------------------|--|
| Subseries: Spillo 1 Rod |  |
| Brand: Icone            |  |
| Division: Design        |  |
| Mounting Type: Recessed |  |
| Mounting Location: Wall |  |
| Subcategory: Ambient    |  |

| Subcategory: Ambient                        |  |
|---|--|
| PHYSICAL                                    |  |
| Shape: Rectangle                            |  |
| Width (mm): 50                              |  |
| Width (in): 1 15/16                         |  |
| Height (mm): 400                            |  |
| Height (in): 15 <sup>3</sup> / <sub>4</sub> |  |
| Light Distribution: Adjustable              |  |
| Fixture Finish: WHI / BLK / CHR / BGD       |  |
| Fixture Material: Brass                     |  |
|   |  |

#### **ELECTRICAL**

| Lamp Type: LED  |
|---|
| Total Output Wattage (W): 4.8   |
| Dimming: 0-10V Dimming  |
| Driver Included: No   |
| Driver Location: Remote   |
| Driver Type: Constant Voltage - 120Vac                                |
| Driver Class: Class 2   |
| Input Voltage (V): 120  |
| Output Voltage (V): 12  |
| Upon Request: (Not included, see components) 0-10Vdc dimming / 277Vac |

#### LED

| Color Temperature (°K): 2700 / 3000 |
|-------------------------------------|
| Nominal Lumen (lm): 440             |
| CRI: >90 CRI                        |
| Lamp Life (hrs): 50000              |

### OPTICAL

Adjustability: Tilt 120°

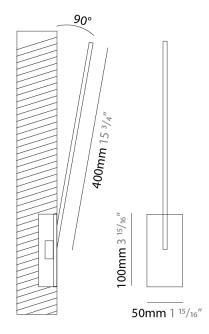
## RATINGS AND CERTIFICATIONS

 $\underline{\hbox{Certified By: Certified for North American Standards}}$ 

IP rating: IP20







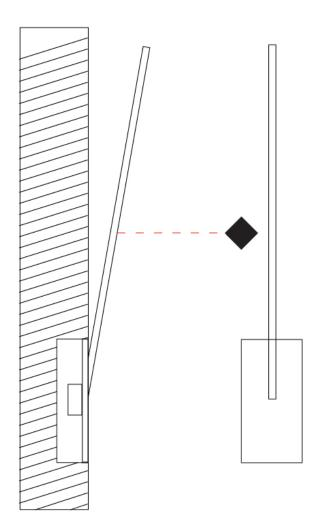




## **SPILLO 1 ROD RECESSED**

D46014-

| PROJECT   |   |
|-----------|---|
| TYPE      | - |
| SPECIFIER | _ |
| QUANTITY  | - |
| DATE      | - |







## **SPILLO**

| PROJECT   |  |  |
|-----------|--|--|
| TYPE      |  |  |
| SPECIFIER |  |  |
| QUANTITY  |  |  |
| DATE      |  |  |

#### **Fixture Finish**

White - WHI







**Digital:** Not all screens are calibrated the same, and therefore, colors will appear differently between screens. **Physical:** When texture is involved, there will be variations in color, character and tone within a product series and between product families.





## **SPILLO**

| PROJECT   |
|-----------|
| ТҮРЕ      |
| SPECIFIER |
| QUANTITY  |
| DATE      |

## **LEGEND**

| <u></u>               | floor-mounted  | ¥        | pivotable  | *          | special LED (upon request) RGB, RGBW, tunable, gold+, meat+, art+, fashion+                    |
|-----------------------|--|----------|--|------------|--|
| 7                     | wall and ceiling: recessed and surface mounted               | C        | rotating   | 0          | warm dim / natural dimming LED   |
| $\overline{\uparrow}$ | ceiling-mounted and wall-mounted                             | Œ        | illuminate tilted  | 0          | rechargeable battery powered   |
| $\rightarrow$         | wall-mounted   | I        | color of suspension cable                                    | <u></u>    | fixture with natural vivid LED (upon request)  |
| Y                     | omni-directional light distribution                          | ↓        | length of suspension cable                                   | CRI        | color rendering index  |
| À                     | direct light distribution                                    |          | reflector degree selection                                   | <b>℃</b> K | color temperature  |
| X                     | direct/indirect light distribution                           | s s      | super spot   | LM         | lumen (luminous flux)  |
| Y                     | indirect light distribution                                  | *        | lens   | ₩          | efficacy (lumens per watt)   |
|                       | asymmetric light distribution                                | 8        | lens pack  | UGR        | Unified Glare Rating (UGR) range from 5-40   |
| X                     | aura light distribution                                      | 0        | shine ring   | *          | marine grade (AISI 316 stainless steel)  |
| R                     | round wall or ceiling cut-out                                | 0        | integrated shine ring with diffuser                          | 30         | walk on  |
| $\Box$                | square wall or ceiling cut-out                               |          | free individual colors 01-29                                 | <b>9</b>   | drive on   |
| <b>€</b> €            | the supplied jig specifies the cutout dimensions             | Ċ        | individual colors: 00 (free of charge), 01-25 (extra charge) | DSC        | Dark Sky Compliance  |
| <b>d</b> •.≯          | minimum distance (meters) lamp - object                      | •        | luminaire part to be colored (F1)                            | Ġ          | Americans with Disabilities Act (less than 4" off the wall located between 27"-84" from floor) |
| 主                     | recessed depth   |          | luminaire part to be colored (F2)                            |            | lamp protected against explosion   |
| <b>1</b>              | ceiling thickness in mm                                      |          | luminaire part to be colored (F3)                            |            | blown glass using traditional methods by master glass blower                                   |
| 1                     | ceiling thickness selection                                  |          | luminaire part to be colored (F4)                            |            | acoustic material  |
|                       | dimmable DP (phase), DV (0-10V), DD (dali), DS (step-dim)    |          | luminaire part to be colored (F5)                            |            | protection class l, protection insulation  |
| <u></u>               | included or excluded LED driver/transformer/<br>control gear | •        | color of 3-circuit adaptor                                   |            | protection class II, protection insulation   |
| 8                     | separately switchable  | $\odot$  | indirect diffuser  | . <b>.</b> | ETL Certified to UL and CSA Standards  |
| <b>9</b>              | sensor   | 0        | direct diffuser  | շՄՆա       | UL Certified to UL and CSA Standards   |
|                       | remote control   | <b>®</b> | ball-proof (upon request)                                    | <b>®</b> : | CSA Certified to UL and CSA Standards  |
| J                     | available upon request                                       | 0        | accessory  | <b>②</b>   | Certified for North American Standards   |

## **IP RATING**

| IP20 | protected against ingress of solid bodies greater than 12.5mm (finger)  |
|------|---|
| IP33 | protected against ingress of solid bodies greater than 2.5mm protected against sprays of water up to 60 degrees from the vertical (rain)      |
| IP40 | protected against ingress of solid bodies greater than 1mm (wire) no protection against the ingress of moisture                               |
| IP43 | protected against ingress of solid bodies greater than 1mm (wire) protected against sprays of water up to 60 degrees from the vertical (rain) |
| IP44 | protected against ingress of solid bodies greater than 1mm (wire) protected against water splashed from all directions                        |
| IP54 | protected against limited ingress of dust (wet rooms/covered outdoor areas) protected against water splashed from all directions              |
| IP65 | protected against ingress of dust protected against jets of water   |
| IP66 | protected against ingress of dust<br>protected against powerful jets of water or heavy seas   |
| IP67 | protected against ingress of dust<br>protected against immersion of water between 15cm - 1m for 30 minutes                                    |
| IP68 | protected against ingress of dust protected against immersion of water under pressure for long periods  |

## **IK RATING**

| IK02  | protected against 0.2 joules impact (equivalent to 0.25kg mass dropped from 80mm above the surface)   |
|-------|---|
| ІКОЗ  | protected against 0.35 joules impact (equivalent to 0.25kg mass dropped from 140mm above the surface) |
| IK04  | protected against 0.5 joules impact (equivalent to 0.25kg mass dropped from 200mm above the surface)  |
| IK05  | protected against 0.7 joules impact (equivalent to 0.25kg mass dropped from 280mm above the surface)  |
| IK06  | protected against 1 joules impact (equivalent to 0.25kg mass dropped from 400mm above the surface)    |
| IK07  | protected against 2 joules impact (equivalent to 0.5kg mass dropped from 400mm above the surface) $$  |
| IK08  | protected against 5 joules impact (equivalent to 1.7kg mass dropped from 300mm above the surface)     |
| IK09) | protected against 10 joules impact (equivalent to 5.0kg mass dropped from 200mm above the surface)    |

protected against 20 joules impact (equivalent to 5.0kg mass dropped from 400mm above the surface)

protected against 0.14 joules impact (equivalent to 0.25kg mass dropped from 56mm above the surface)